Team 9 The Tennis Ball Gatherer

By:

Elmo Glover
Vincent Amos
Jonathan Andrews
Lenore Evans

Presentation Outline

- Introduction
- Background
- ProductRequirements
- Design Alternatives

- Description
- Specifications
- Construction Details
- Physical Project
- Cost
- References
- Questions

Introduction

Team nine wanted to create an easier way for tennis ball retrieval

Provide a better way to keep track of tennis balls

Introduction

Project Objective: To create a mechanical device that electronically count tennis balls that were gathered by the device

Background

Concerns:

- The team realized that tennis players need a way to gather tennis balls quickly and easily
- Players also need a way to keep track of how many tennis balls that they have, especially when players on adjacent courts are playing at the same time.
- •Current devices only allow players to gather tennis balls quickly but do not help them keep track of how many they have.

Product Requirements

- AMTEL 8051 microcontroller
- LCD screen
- 555 timer
- Sharp GP1U581Y Infrared remote receiver
- High-output 5mm Infrared LED
- 6- volt battery
- TB-1 board
- Keypad

Design Alternatives

Mechanical alternatives

- The steel blades could have been made from plastic or wood
- A single handle could have been used
- The steel arms could be made of wood to save cost

Electrical/Software alternatives

- Instead of using a IR diode and photo-transistor a photo-resistor or ultrasonic sensor could be used
- The 40kHz frequency could be developed using assembly rather than using the 555 timer circuit

Design Specifications


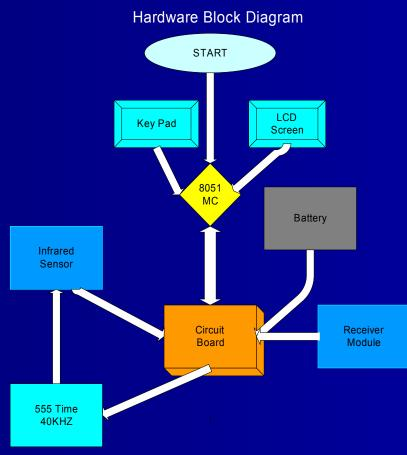


Figure 1 picture of circuitry



Project Description

8051 voltage: 6 Volts

8051 current: .5 Amps

555 IC Vcc: 6 Volts

555 IC output: 39kHz

R1 = 3k ohms

R2 = 2.2k ohms

C = .0047 micro Farads

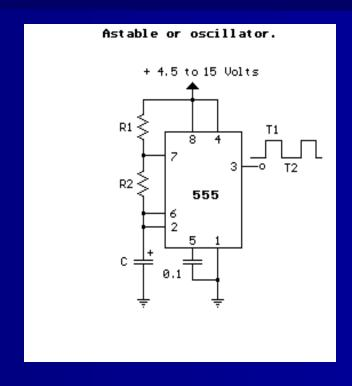


Figure 3 picture of circuitry

Construction Details

- Software
 - Micro-IDE
 - C language
- Frame
 - See pictures...



Constructions Detail Cont.



11

Constructions Detail Cont.



Figure 5 Front View

Constructions Detail Cont.



Figure 6 Top Frame View

Physical Project



14

Costs

Estimated project cost: \$259.17

Actual project cost: \$357.6

Major costs

- 8051 Microcontroller, LCD screen, Keypad: \$75
- TB1 training board: \$49.95
- <u>14" Wheel x 2 :</u> \$25.16

Barrowed Support tools

- Table saw
- Hand held grinder
- Electric welding unit
- Rivet gun
- Leaf Break (sheet metal press)



References

- Lowes www.Lowes.com
- EPO www.epo-houston.com
- BiPOM
- University of Houston
- United States Patent Office. www.uspto.gov

Questions

